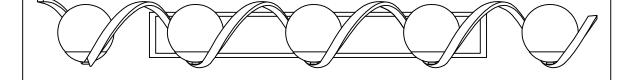


PRODUCT NAME: Curlicue 5 Light Wall Sconce

ITEM NUMBER: 35107CDBKPN

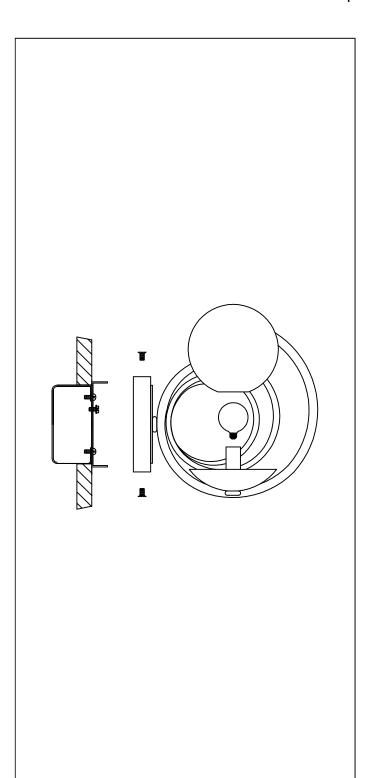
Please consult a qualified electrician for hanging fixture and wiring.

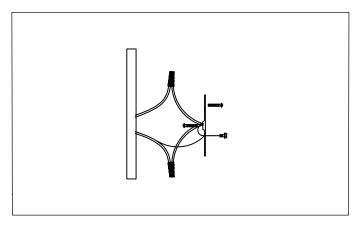


Bulb (not included): 5\*40W E12 Bulbs

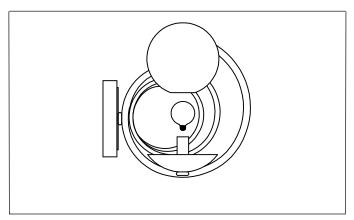
IMPORTANT: Turn off the power at the main fuse or circuit breaker box before starting installation

Locate all hardware & components before discarding packaging





1.Remove mounting bracket from fixture and install to electrical box. Then wire fixture to wires in outlet box. Copper wire is for Ground.



- 2. Install maximum 40W E12 candelabra bulb. (G16.5 Recommended)
- 3. Place glass shade over bulb and let rest on bobeche.